#### Q1 What school do you currently attend?

Answered: 234 Skipped: 0



#### 2022-23 EIPS Annual Feedback Survey: Students

ANSWER CHOICES	RESPONSES	
Ardrossan Junior Senior High	100.00%	234
Bev Facey Community High	0.00%	0
Clover Bar Junior High	0.00%	0
F.R. Haythorne Junior High	0.00%	0
Fort Saskatchewan Christian	0.00%	0
Fort Saskatchewan High	0.00%	0
Fultonvale Elementary Junior High	0.00%	0
Lakeland Ridge	0.00%	0
Lamont High	0.00%	0
Next Step/Outreach	0.00%	0
Rudolph Hennig Junior High	0.00%	0
Salisbury Composite High	0.00%	0
Sherwood Heights Junior High	0.00%	0
SouthPointe School	0.00%	0
Strathcona Christian Academy Secondary	0.00%	0
Vegreville Composite High	0.00%	0
TOTAL		234

#### Q2 What grade are you currently in?

Grade 9

Grade 12

0%

10%

20%

30%




70%

80%

90%

100%



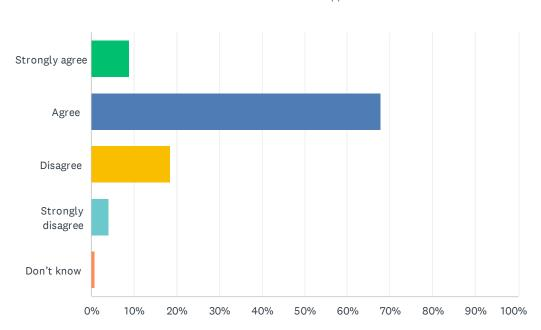
50%

60%

40%

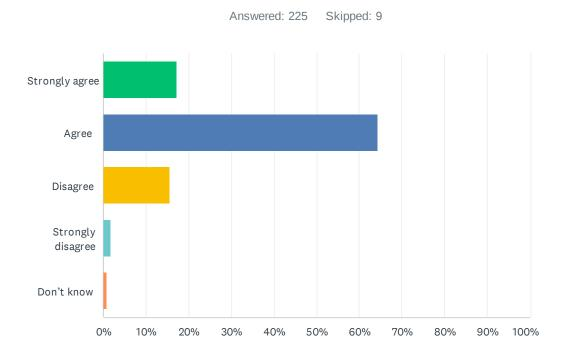
### Q3 At school, my individual learning needs are met.





ANSWER CHOICES	RESPONSES	
Strongly agree	8.85%	20
Agree	67.70%	153
Disagree	18.58%	42
Strongly disagree	3.98%	9
Don't know	0.88%	2
TOTAL		226

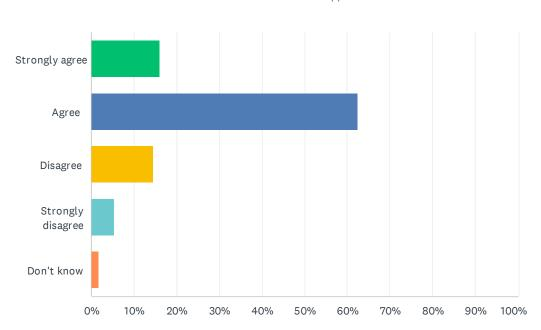
#### Q4 At school, I'm encouraged to do my best.



ANSWER CHOICES	RESPONSES	
Strongly agree	17.33%	39
Agree	64.44%	145
Disagree	15.56%	35
Strongly disagree	1.78%	4
Don't know	0.89%	2
TOTAL		225

### Q5 I'm demonstrating growth in literacy.

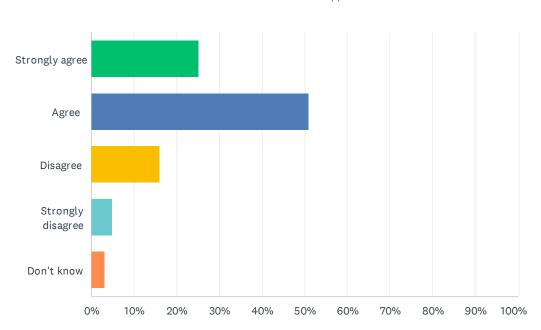




ANSWER CHOICES	RESPONSES	
Strongly agree	15.93%	36
Agree	62.39%	141
Disagree	14.60%	33
Strongly disagree	5.31%	12
Don't know	1.77%	4
TOTAL		226

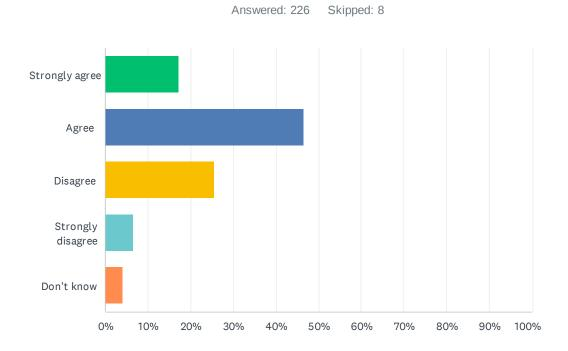
#### Q6 I'm demonstrating growth in numeracy.





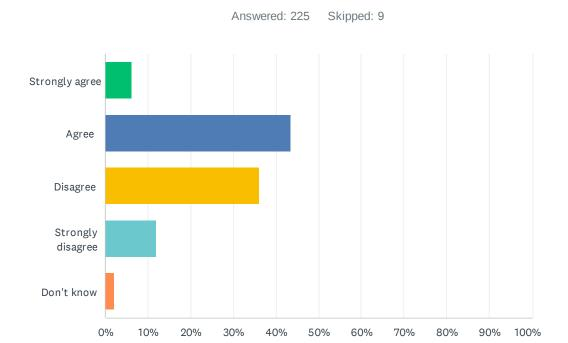
ANSWER CHOICES	RESPONSES	
Strongly agree	25.22%	57
Agree	50.88%	115
Disagree	15.93%	36
Strongly disagree	4.87%	11
Don't know	3.10%	7
TOTAL		226

### Q7 I have an understanding of First Nations, Métis and Inuit culture and history.



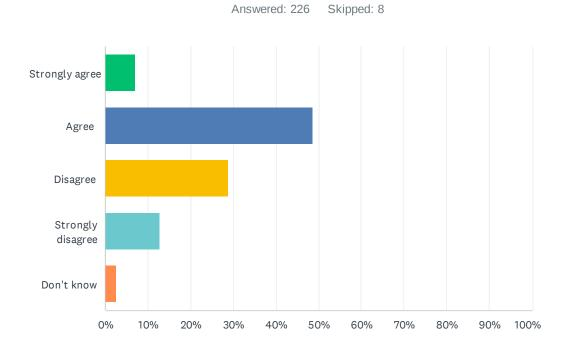
ANSWER CHOICES	RESPONSES	
Strongly agree	17.26%	39
Agree	46.46%	105
Disagree	25.66%	58
Strongly disagree	6.64%	15
Don't know	3.98%	9
TOTAL		226

### Q8 I'm learning the knowledge, skills and attitudes necessary to be successful in life.



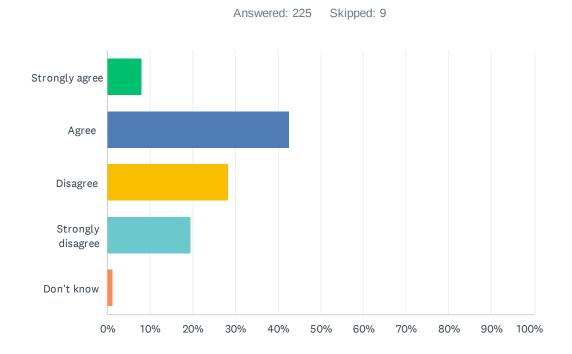
ANSWER CHOICES	RESPONSES	
Strongly agree	6.22%	14
Agree	43.56%	98
Disagree	36.00%	81
Strongly disagree	12.00%	27
Don't know	2.22%	5
TOTAL		225

#### Q9 I feel supported by my school as I prepare for life beyond high school.



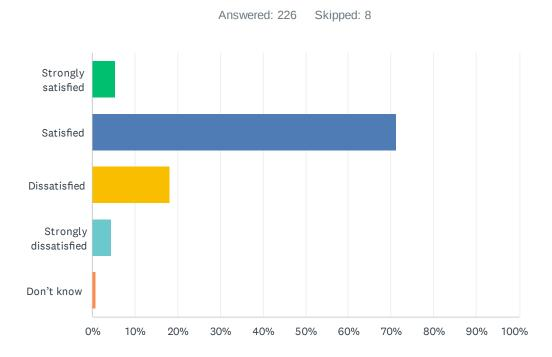
ANSWER CHOICES	RESPONSES	
Strongly agree	7.08%	16
Agree	48.67%	110
Disagree	28.76%	65
Strongly disagree	12.83%	29
Don't know	2.65%	6
TOTAL		226

#### Q10 I find my school work interesting and am engaged in my learning.



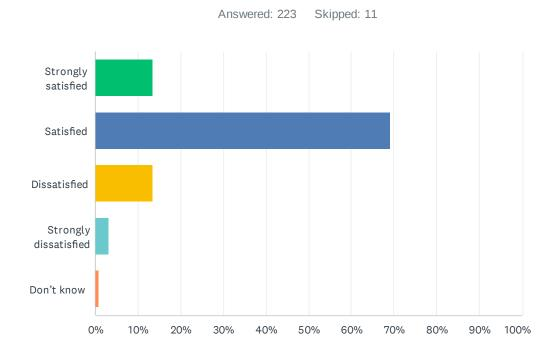
ANSWER CHOICES	RESPONSES	
Strongly agree	8.00%	.8
Agree	42.67% 9	6
Disagree	28.44% 6	4
Strongly disagree	19.56% 4	4
Don't know	1.33%	3
TOTAL	22	5

### Q11 How satisfied are you with the quality of education you're receiving at your school?



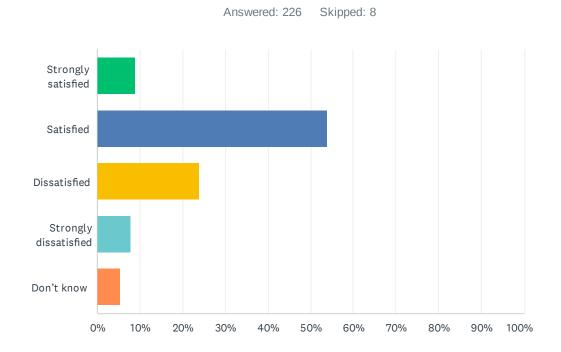
ANSWER CHOICES	RESPONSES	
Strongly satisfied	5.31%	12
Satisfied	71.24%	161
Dissatisfied	18.14%	41
Strongly dissatisfied	4.42%	10
Don't know	0.88%	2
TOTAL		226

#### Q12 How satisfied are you with the quality of teaching you're receiving?



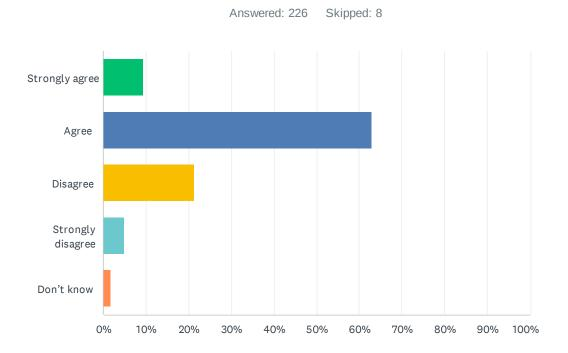
ANSWER CHOICES	RESPONSES	
Strongly satisfied	13.45%	30
Satisfied	69.06%	154
Dissatisfied	13.45%	30
Strongly dissatisfied	3.14%	7
Don't know	0.90%	2
TOTAL		223

#### Q13 How satisfied are you with the leadership at your school?



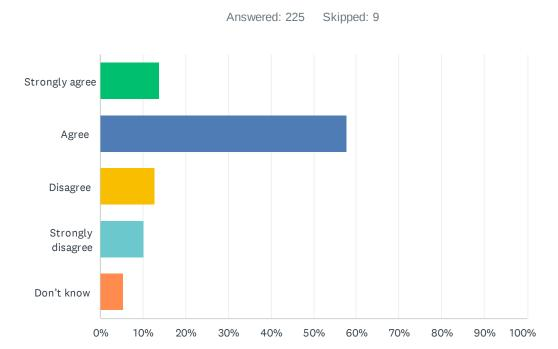
ANSWER CHOICES	RESPONSES	
Strongly satisfied	8.85%	20
Satisfied	53.98%	122
Dissatisfied	23.89%	54
Strongly dissatisfied	7.96%	18
Don't know	5.31%	12
TOTAL		226

### Q14 My school encourages students to be responsible, respectful and engaged citizens.



ANSWER CHOICES	RESPONSES	
Strongly agree	9.29%	21
Agree	62.83%	142
Disagree	21.24%	48
Strongly disagree	4.87%	11
Don't know	1.77%	4
TOTAL		226

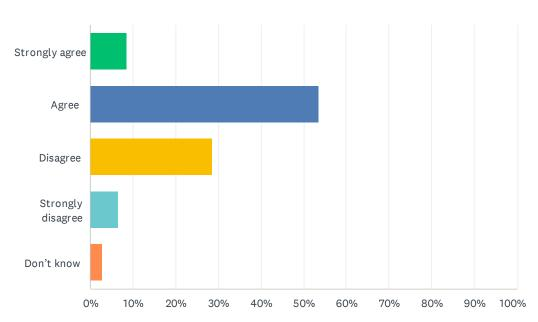
#### Q15 The staff at my school care about me.



ANSWER CHOICES	RESPONSES	
Strongly agree	13.78%	31
Agree	57.78%	30
Disagree	12.89%	29
Strongly disagree	10.22%	23
Don't know	5.33%	12
TOTAL	22	25

### Q16 My school expects students to behave responsibly, and if not, they're dealt with fairly.

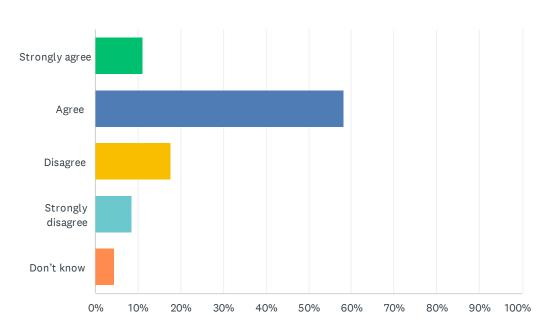




ANSWER CHOICES	RESPONSES	
Strongly agree	8.48%	19
Agree	53.57%	120
Disagree	28.57%	64
Strongly disagree	6.70%	15
Don't know	2.68%	6
TOTAL		224

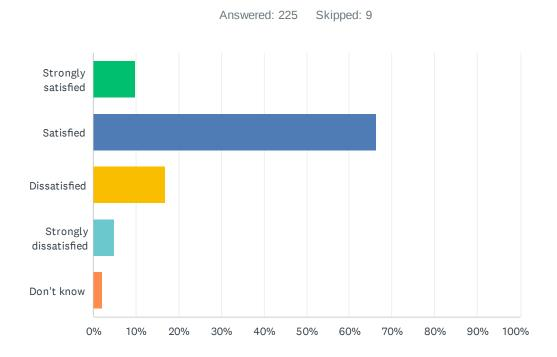
### Q17 My school is safe.





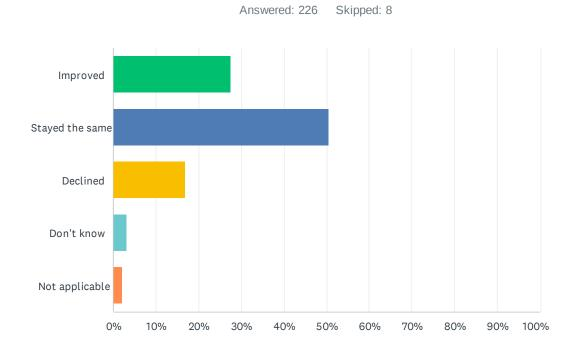
ANSWER CHOICES	RESPONSES	
Strongly agree	11.11%	25
Agree	58.22%	131
Disagree	17.78%	40
Strongly disagree	8.44%	19
Don't know	4.44%	10
TOTAL		225

### Q18 How satisfied are you with the resources available to support your learning?



ANSWER CHOICES	RESPONSES	
Strongly satisfied	9.78%	22
Satisfied	66.22%	149
Dissatisfied	16.89%	38
Strongly dissatisfied	4.89%	11
Don't know	2.22%	5
TOTAL		225

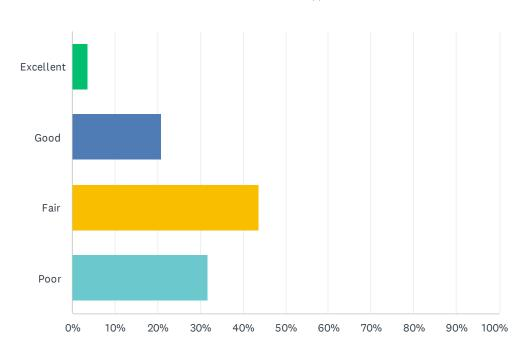
### Q19 In your opinion, has the quality of education you've experienced improved, stayed the same or declined in the past three years?



ANSWER CHOICES	RESPONSES	
Improved	27.43%	52
Stayed the same	50.44% 11	.4
Declined	16.81%	38
Don't know	3.10%	7
Not applicable	2.21%	5
TOTAL	22	26

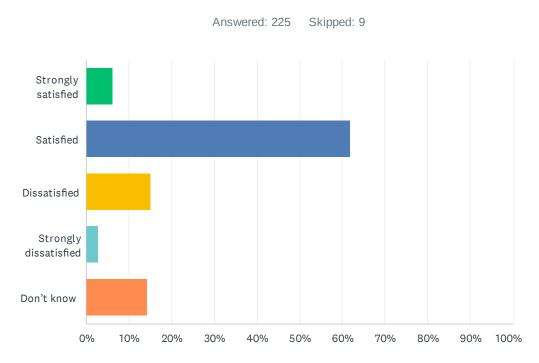
### Q20 How do you rate the physical condition of your school?





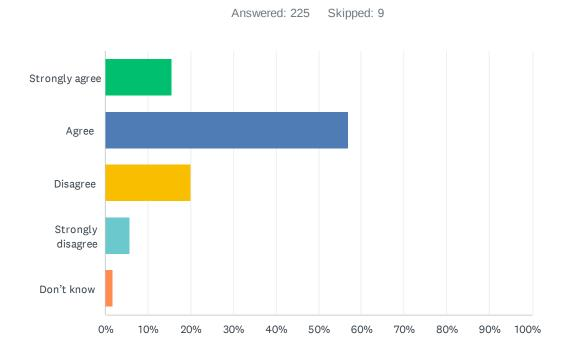
ANSWER CHOICES	RESPONSES	
Excellent	3.54%	8
Good	20.80%	47
Fair	43.81%	99
Poor	31.86%	72
TOTAL		226

Q21 How satisfied are you with the opportunities provided for your parents and caregivers to be involved in your education? Refer to the EIPS Parent Engagement overview for examples of involvement and engagement opportunities that help support student success.



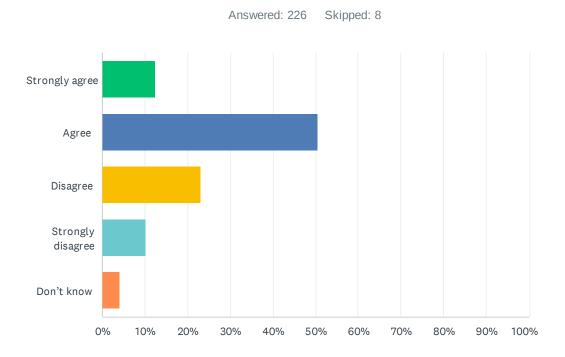
ANSWER CHOICES	RESPONSES
Strongly satisfied	6.22% 14
Satisfied	61.78% 139
Dissatisfied	15.11% 34
Strongly dissatisfied	2.67% 6
Don't know	14.22% 32
TOTAL	225

### Q22 Teachers keep me informed about my progress and achievement in my courses.



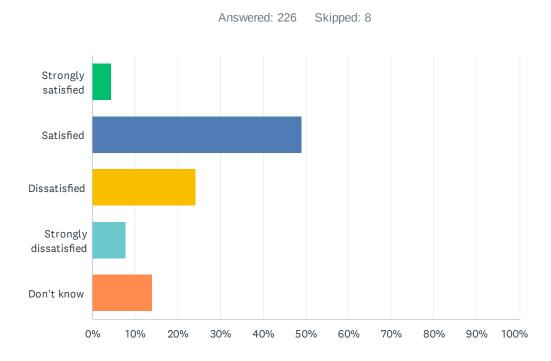
ANSWER CHOICES	RESPONSES	
Strongly agree	15.56%	35
Agree	56.89%	128
Disagree	20.00%	45
Strongly disagree	5.78%	13
Don't know	1.78%	4
TOTAL		225

### Q23 I can openly and honestly communicate with teachers, staff and students at my school.



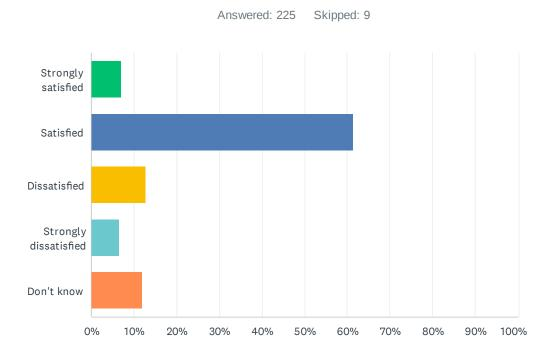
ANSWER CHOICES	RESPONSES	
Strongly agree	12.39%	28
Agree	50.44%	114
Disagree	23.01%	52
Strongly disagree	10.18%	23
Don't know	3.98%	9
TOTAL		226

# Q24 How satisfied are you with the Division's commitment to engaging stakeholders—including students—about matters that affect decision-making and public education?



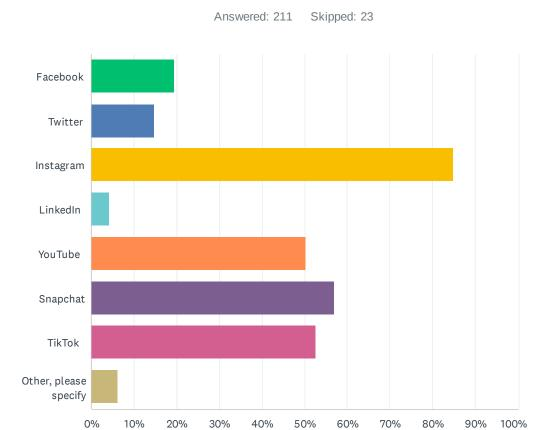
ANSWER CHOICES	RESPONSES	
Strongly satisfied	4.42%	0
Satisfied	49.12% 11	1
Dissatisfied	24.34% 5	5
Strongly dissatisfied	7.96% 1	.8
Don't know	14.16% 3	2
TOTAL	22	6

## Q25 How satisfied are you with the Division's commitment to advocating for public education?



ANSWER CHOICES	RESPONSES	
Strongly satisfied	7.11%	16
Satisfied	61.33%	138
Dissatisfied	12.89%	29
Strongly dissatisfied	6.67%	15
Don't know	12.00%	27
TOTAL		225

## Q26 The Division and schools often share news and information on social media. Which of the following social media platforms do you use? Check all that apply.



ANSWER CHOICES	RESPONSES	
Facebook	19.43%	41
Twitter	14.69%	31
Instagram	84.83%	179
LinkedIn	4.27%	9
YouTube	50.24%	106
Snapchat	56.87%	120
TikTok	52.61%	111
Other, please specify	6.16%	13
Total Respondents: 211		